Moving Pictorial Scene Projector

ThemeLite™

**Repeats a 30 scene show in 10 minutes** 

Made in USA



The ThemeLite is an indoor/outdoor moving pictorial scene projector used for decorating or advertising.

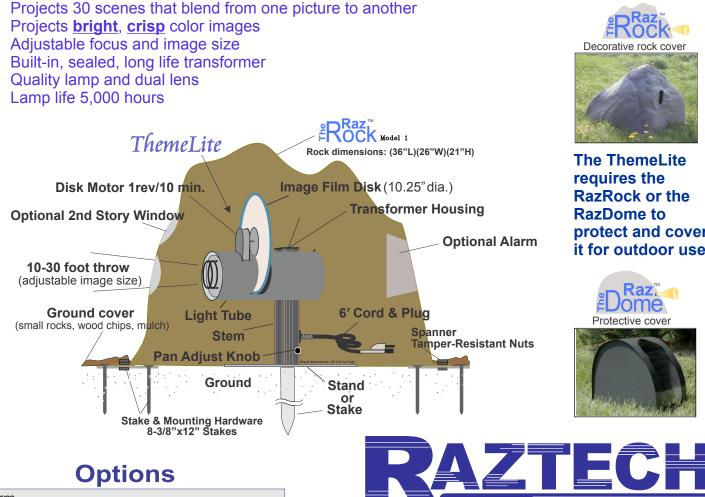
Patent pending

#### Currently available themes:

- New Year's Eve
- Valentine's Day
- St. Patrick's Dav
- Easter
- Fourth of July
- Halloween
- Halloween Story
- Thanksgiving



- Creatures of the Reef
- Birthday
- Spring
- Summer
- Fall
- Winter



Alarm Tamper resistant kit (stake/mounting hardware) 2nd story window Motor speed options Rock model 1 or 2

TING BEYOND THE ORDINARY Office/Factory: 990 Richard Road, Dyer, Indiana 46311 Phone: (877)264-2153, (219)322-8800 E-Mail: sales@razlight.com Website: razlight.com

#### Features:



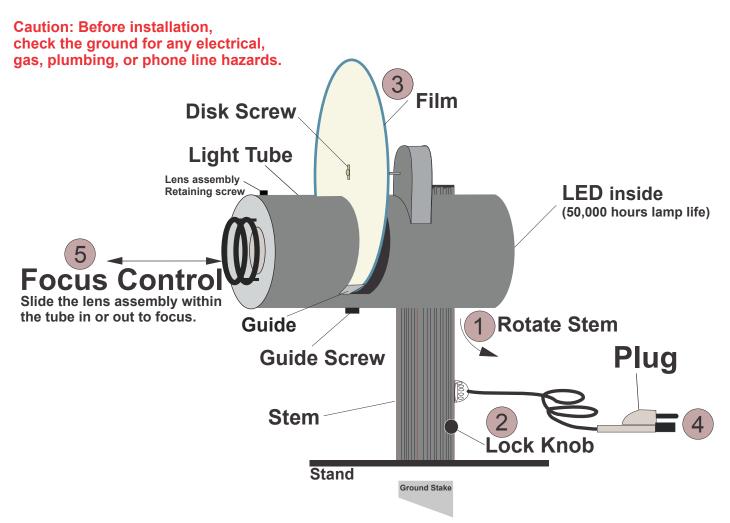
The ThemeLite requires the **RazRock or the RazDome to** protect and cover it for outdoor use.



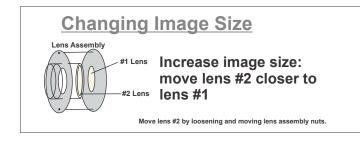


## Theme Lite LED Instructions

**Warning**: TO AVOID RISK OF ELECTRICAL SHOCK, BE SURE TO SHUT OFF POWER WHILE INSTALLING OR SERVICING THIS FIXTURE. SEE SAFETY PAGE FOR DETAILS.

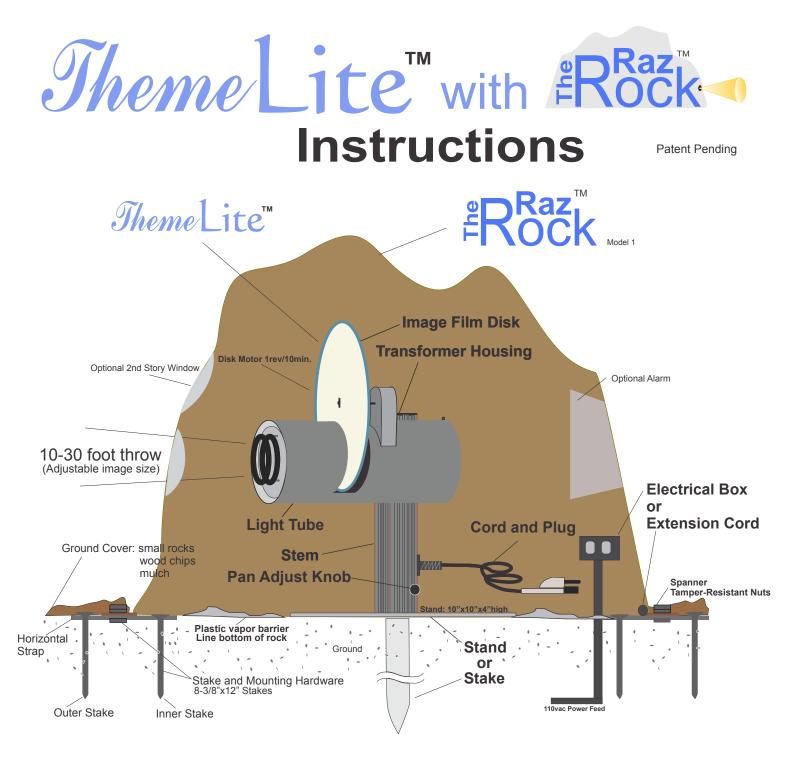


- 1 Rotate stem about light tube.
- 2 Place stem in stand or stake and tighten lock knob.
- **③** Place film in guide slot and tighten with front screw.
- 4 Insert plug into receptacle.
- **5** Focus image by moving lens assembly in or out in tube.





Phone: (877)264-2153, (219)322-8800 E-Mail: sales@razlight.com Website: razlight.com



- 1 Position ThemeLite at the projected target.
- 2 Place a vapor barrier on rock floor such as a plastic garbage bag.
- **Sover ThemeLite with the RazRock.**

- Check that light path is clear with RazRock.
  Connect horizontal straps to the RazRock.
  Drive all outer stakes into ground (if you have tamper kit).
- <sup>6</sup> Remove RazRock and drive inner stakes into ground.
- Position RazRock over ThemeLite and lock into place with nuts.



ING BEYOND THE ORDINARY Office/Factory: 990 Richard Road, Dyer, Indiana 46311 Phone: (877)264-2153, (219)322-8800 E-Mail: sales@razlight.com Website: razlight.com

#### **Limited Warranty**

RazTech Lighting takes pride in its products and believes they are manufactured to the highest possible standards. Therefore, RazTech warrants its products against defects in materials or workmanship for a period of one (1) year from the date of the original purchase.

This warranty is void in any of the following circumstances: (a) The projector has been misused, neglected, damaged or abused. (b) The projector has been improperly installed, operated, repaired, or maintained. (c) The projector has been modified. (d) The projector has been connected to other equipment with which it is not compatible. (e) The projector has been used or stored in conditions outside its electrical or environmental specifications. (f) The projector has been used for purposes other than for which it was designed. (g) The projector has been used outside its stated specifications and operating parameters.

Correct installation of the projector is the owner's responsibility. Under no circumstances will RazTech Lighting be liable for direct, indirect, incidental, special or consequential costs or damages, including dismantling and re-installation costs, loss of operations or profits. RazTech Lighting accepts no liability for personal injury or property damage resulting from failure to heed relevant operating and safety procedures specified by RazTech or imposed by law.

RazTech Lighting will, at its option, repair or replace any of it's products covered by warranty without cost to the consumer for either parts or labor provided the warranty card is sent back to RazTech within 15 days from the date of purchase, subject to a valid warranty claim. Light bulbs are excluded from this warranty. If warranty period has expired, or other terms of the warranty are not met, a service charge will be made according to the repairs needed, and the unit returned to you C.O.D. RazTech Lighting disclaims any other express or implied warranties, including warranties of merchantability or fitness for purpose, to the maximum extent permitted by law.

RazTech Lighting has a policy of ongoing product improvement and specifications are subject to change without notice.

#### WARRANTY CARD DETACH and MAIL WITHIN 15 DAYS

STATE		
PRODUCT NAME		
DATE PURCHASED		SERIAL NO
STORE NAME		

# READ ALL INSTRUCTIONS

**WARNING**: WHEN USING OUTDOOR PORTABLE LAMPS, BASIC SAFETY PRECAUTIONS SHOULD ALWAYS BE FOLLOWED TO REDUCE THE RISK OF FIRE, ELECTRIC SHOCK, AND PERSONAL INJURY:

USE ONLY A THREE-WIRE OUTDOOR EXTENSION CORD AND GROUNDED RECEPTACLE.

USE A GROUND FAULT CIRCUIT INTERRUPTER (GFCI) PROTECTED CIRCUIT.

DO NOT USE WITH THE EXTENSION CORD NEAR WATER OR WHERE WATER MAY ACCUMULATE.

KEEP THE LIGHT AT LEAST 16 FEET FROM POOLS AND SPAS.

KEEP THE PLUG AND RECEPTACLE DRY.

#### Lighted Lamp Is Hot!

Turn off/unplug and allow to cool before replacing lamp.

Lamp gets HOT quickly! Contact only switch/plug when turning on.

Do not touch hot lamp, lens, guard, or enclosure.

Do not remain in light path if skin feels warm.

Do not look directly at lighted lamp.

Keep lamp away from materials that may burn.

Use only with wattage of lamp marked on fixture.

Do not touch the lamp bulb or inner reflector at any time.

Use a soft cloth, oil from skin may damage lamp.

Do not operate the luminaries fitting with a missing or damaged shield.

Keep lens assembly out of sun path, damage of film may result.

Always lock lens and lamp assembly with front and back retaining screws.

Do not look into the sun or lamp with lens or lens assembly.

### SAVE THESE INSTRUCTIONS

Visit us at: RazLight.com



If you have any questions please call; **RAZTECH** 

